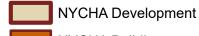
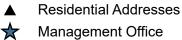


BOROUGH: MANHATTAN

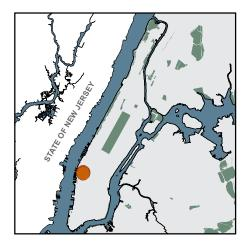


NYCHA Building



NYC Parks





Prepared by: NYCHA Performance Tracking & Analytics Department



CHELSEA & CHELSEA ADDITION

BOROUGH: MANHATTAN

TDS #: 134/176

MANAGED BY: CHELSEA



	CHELSEA											
BUILDING#	STAIRHALL#	ADDRESS	ZIP CODE	RESIDENTIAL	BLOCK	LOT	BIN	AMP#	HZ	FACILITY		
1	009	425 WEST 25TH STREET	10001	YES	723	15	1083581	NY005021340	4	HPT SHOP/ STOREROOM		
1	009	431 WEST 25TH STREET	10001		723	15	1083581	NY005021340	4	BOILER		
1	012	428 WEST 26TH STREET	10001	YES	723	15	1083581	NY005021340	4	COMMUNITY OPERATIONS OFFICE SPACE/ TWO STOREROOMS		
1	012	430 WEST 26TH STREET	10001		723	15	1083581	NY005021340	4	DEVELOPMENT MANAGEMENT OFFICE		
2	010	420 WEST 26TH STREET	10001	YES	723	15	1083580	NY005021340	4			
2	013	415 WEST 25TH STREET	10001	YES	723	15	1083580	NY005021340	4			

CHELSEA ADDITION										
BUILDING#	STAIRHALL#	ADDRESS	ZIP CODE	RESIDENTIAL	BLOCK	LOT	BIN	AMP#	HZ	FACILITY
1	011	436 WEST 27TH DRIVE	10001	YES	724	10	1012827	NY005011340	2	
1	011	441 WEST 26TH STREET	10001		724	10	1012827	NY005011340	2	COMPASS/HEALTH CLINIC/NORC/DAY CARE CENTER